

**LEARNING CENTER** 

# Get to know Secrets Manager



# **Get to know Secrets Manager**

Follow this article and video guides to get started with Bitwarden Secrets Manager and begin securely storing, sharing, and injecting infrastructure secrets into your development pipelines. Learn how to switch between Bitwarden products, add secrets, and grant machine access.

# How to switch between Bitwarden products

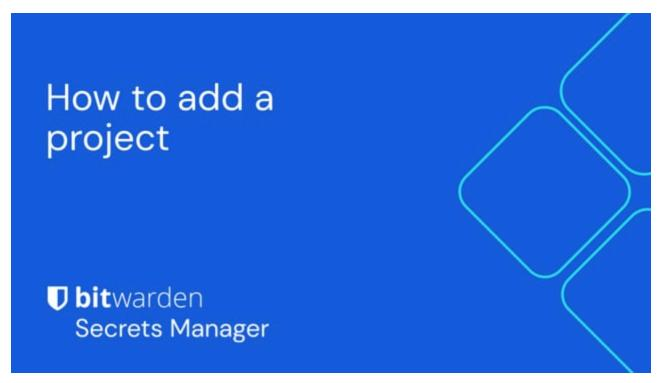


https://player.vimeo.com/video/840459200

Learn more about all the products available from Bitwarden here.

#### How to add a project





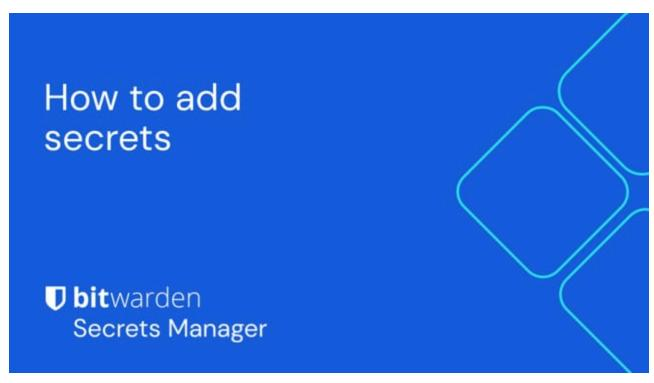
https://player.vimeo.com/video/846445432

Learn more about projects here, or jump to the following points in the video to learn more about specific topics:

- 0:05: Create a project.
- **0:33**: Add people to a project.

## How to add secrets





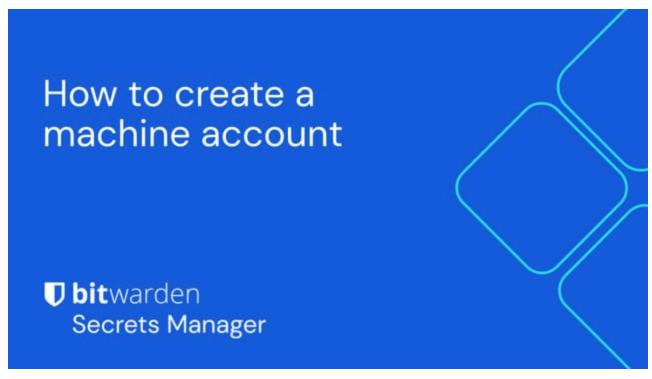
https://player.vimeo.com/video/854758635

Learn more about secrets here, or jump to the following points in the video to learn more about specific topics:

- **0:14**: Import secrets to Bitwarden.
- 0:47: Condition an import file.
- 1:52: Add secrets to Bitwarden manually.

## How to create a machine account





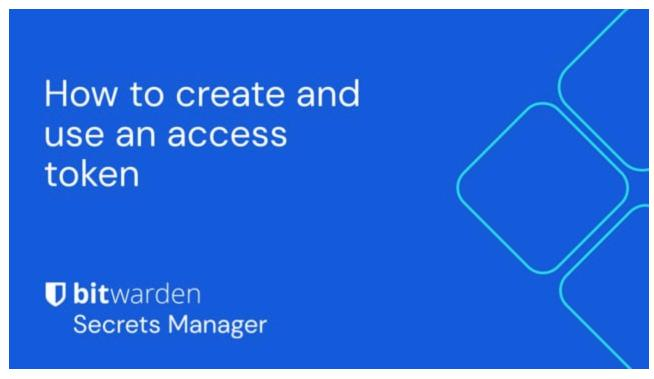
https://player.vimeo.com/video/845933062

Learn more about machine accounts here, or jump to the following points in the video to learn more about specific topics:

- 0:10: About machine accounts.
- 0:33: Add a machine account.

How to create and use an access token





https://player.vimeo.com/video/854806168

Learn more about access tokens here, or jump to the following points in the video to learn more about specific topics:

- 0:22: Create an access token.
- 0:57: Use an access token.
- 1:57: Revoke an access token.

How to export projects and secrets





https://player.vimeo.com/video/846444688

Learn more about exporting Secrets Manager data here.